

HL6343G/44G

Circular Beam Low Operating Current

ODE-208-018 (Z) Rev.0 Jul. 01, 2005

Description

The HL6343G/44G are $0.63~\mu m$ band AlGaInP laser diodes can be operated with low operating current. These products were designed by self aligned refractive index (SRI) active layer structure. These are suitable as a light source for laser levelers, laser scanners and optical equipment for measurement.

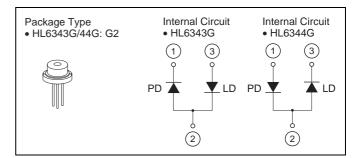
Features

Optical output power : 10 mW CW

• Single longitudinal mode

Visible light output : 635 nm Typ
 Low operating current : 35 mA Typ
 Low aspect ratio : 1.2 Typ
 Operating temperature : +50°C

• TM mode oscillation



Absolute Maximum Ratings

 $(T_C = 25^{\circ}C)$

Item	Symbol	Ratings	Unit
Optical output power	Po	10	mW
Pulse optical output power	P _{O(Pulse)}	12 *	mW
LD reverse voltage	$V_{R(LD)}$	2	V
PD reverse voltage	$V_{R(PD)}$	30	V
Operating temperature	Topr	-10 to +50	°C
Storage temperature	Tstg	-40 to +85	°C

Note: Pulse condition : Pulse width \leq 1 μ s, duty = 50%

Optical and Electrical Characteristics

 $(T_C = 25^{\circ}C)$

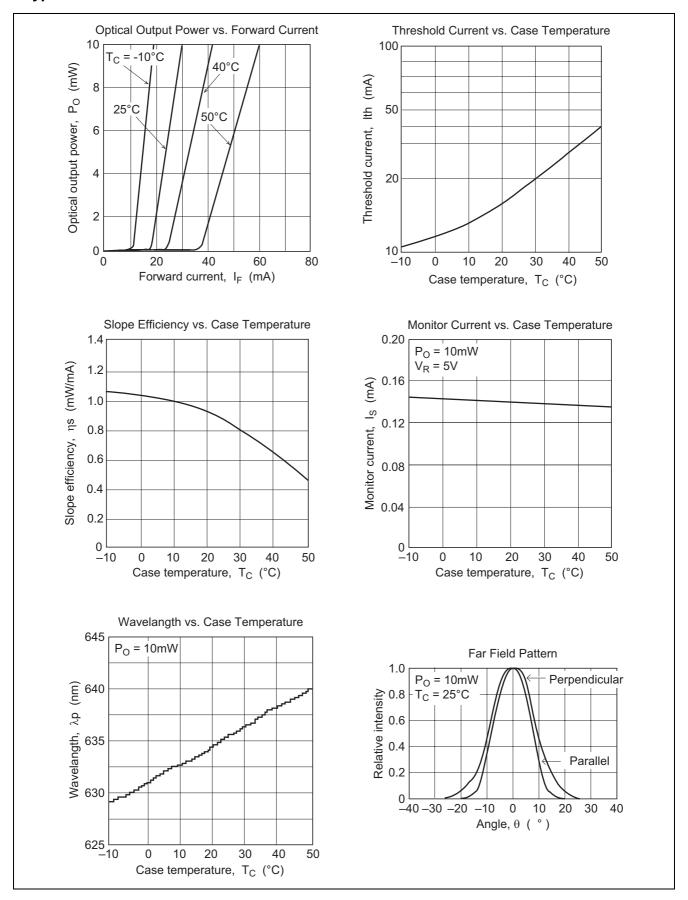
Item	Symbol	Min	Тур	Max	Unit	Test Condition
Threshold current	Ith	_	20	35	mA	_
Slope efficiency	ηѕ	0.5	0.8	1.2	mW/mA	6 (mW) / (I _(8mW) – I _(2mW))
Operating current	I _{OP}	_	35	45	mA	P _O = 10 mW
Operating voltage	V _{OP}	_	2.4	2.7	V	P _O = 10 mW
Lasing wavelength	λр	630	635	640	nm	P _O = 10 mW
Beam divergence parallel to the junction	θ//	13	17	25	0	P _O = 10 mW
Beam divergence perpendicular to the junction	θΤ	13	20	25	o	P _O = 10 mW
Aspect ratio	θ⊥/θ//		1.2	1.5	_	P _O = 10 mW
Monitor current	Is	0.06	0.14	0.24	mA	$P_0 = 10 \text{ mW}, V_{R(PD)} = 5 \text{ V}$

Notes: 1. Care must be taken in laser diodes handling to prevent optical damage caused by forward surges as well as by ESD.

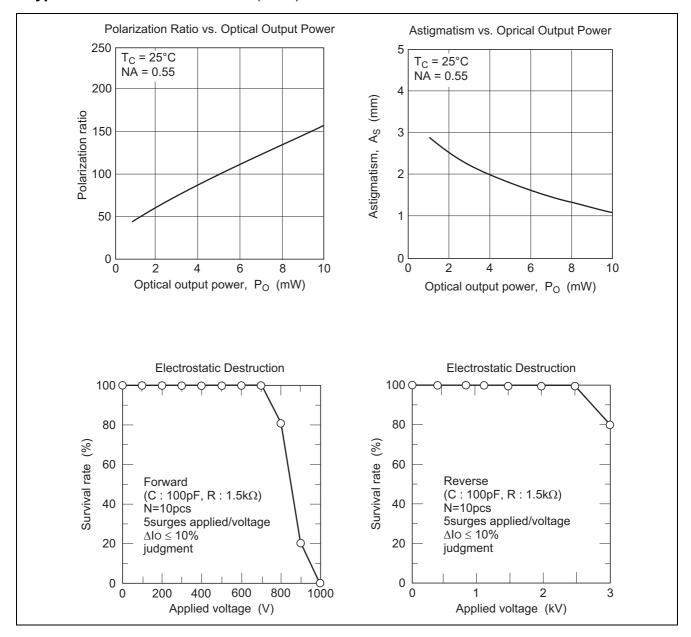
2. The beam has 12 deg offset against the package reference plane. Please take account it mounted on a board.



Typical Characteristic Curves



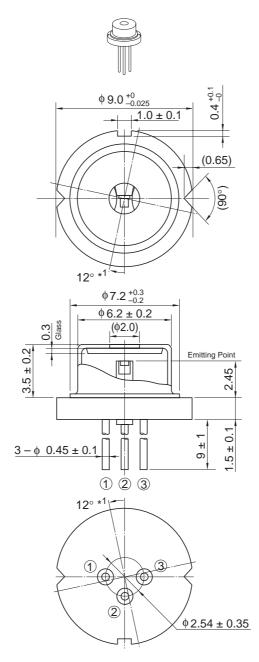
Typical Characteristic Curves (cont.)





Package Dimensions

Unit: mm



Note: 1. The beam has 12 deg offset against the package reference plane. Please take account it mounted on a board.

OPJ Code	LD/G2
JEDEC	_
JEITA	_
Mass (reference value)	1.1 g

Cautions

- 1. Opnext Japan,Inc.(OPJ) neither warrants nor grants licenses of any our rights or any third party's patent, copyright, trademark, or other intellectual property rights for information contained in this document. OPJ bears no responsibility for problems that may arise with third party's rights, including intellectual property rights, in connection with use of the information contained in this document.
- 2. Products and product specifications may be subject to change without notice. Confirm that you have received the latest product standards or specifications before final design, purchase or use.
- 3. OPJ makes every attempt to ensure that its products are of high quality and reliability. However, contact our sales office before using the product in an application that demands especially high quality and reliability or where its failure or malfunction may directly threaten human life or cause risk of bodily injury, such as aerospace, aeronautics, nuclear power, combustion control, transportation, traffic, safety equipment or medical equipment for life support.
- 4. Design your application so that the product is used within the ranges guaranteed by OPJ particularly for maximum rating, operating supply voltage range, heat radiation characteristics, installation conditions and other characteristics. OPJ bears no responsibility for failure or damage when used beyond the guaranteed ranges. Even within the guaranteed ranges, consider normally foreseeable failure rates or failure modes in semiconductor devices and employ systemic measures such as fail-safes, so that the equipment incorporating OPJ product does not cause bodily injury, fire or other consequential damage due to operation of the OPJ product.
- 5. This product is not designed to be radiation resistant.
- 6. No one is permitted to reproduce or duplicate, in any form, the whole or part of this document without written approval from OPJ.
- 7. Contact our sales office for any questions regarding this document or OPJ products.
- 1. The laser light is harmful to human body especially to eye no matter what directly or indirectly. The laser beam shall be observed or adjusted through infrared camera or equivalent.
- 2. This product contains gallium arsenide (GaAs), which may seriously endanger your health even at very low doses. Please avoid treatment which may create GaAs powder or gas, such as disassembly or performing chemical experiments, when you handle the product.
 - When disposing of the product, please follow the laws of your country and separate it from other waste such as industrial waste and household garbage.
- 3. Definition of items shown in this CAS is in accordance with that shown in Opto Device Databook issued by OPJ unless otherwise specified.

Sales Offices



Device Business Unit Opnext Japan, Inc.

Takagi Bldg., 3F, 1-3-9, Iwamoto-cho, Chiyoda-ku, Tokyo 101-0032 Japan Tel: (03) 3865-5591

For the detail of Opnext, Inc., see the following homepage:

Japan (Japanese) http://www.opnext.com/jp/products/

Other area (English) http://www.opnext.com/oroducts/

©2007 Opnext Japan, Inc., All rights reserved. Printed in Japan.

Colophon 2.0

